

## **Cookies giveaway pictograph**

Data and Graphing Worksheet


Marie baked cookies for her friends.


Read the chart and answer the questions.


MargieImageImageImageImageRianaImageImageImageImageImageJoanImageImageImageImageLuchoImageImageImageImageImageImageImageImageImageImageImageImageImageImageImageImageImageImageImageImageImageImageImageImageImageImageImageImageImageImageImageImageImageImageImageImageImageImageImageImageImageImageImageImageImageImageImageImageImageImageImageImageImageImageImageImageImageImageImageImageImageImageImageImageImageImageImageImageImageImageImageImageImageImageImageImageImageImageImageImageImageImageImageImageImageImageImageImageImageImageImageImageImageImageImageImageImageImageImageImageImageImageImageImage</

Number of cookies received by her friends

- 1. How many cookies did Margie receive?
- 2. Who received 5 cookies?
- 3. Who received the most cookies?
- 4. Who received the fewest cookies?










## <u>Answers</u>

## Number of cookies received by her friends

Margie						
Riana						
Joan						
Lucho						
	= 1 cookie					

- 1. How many cookies did Margie receive?
- 2. Who received 5 cookies?
- 3. Who received the most cookies?
- 4. Who received the fewest cookies?



....