


Farm animals bar chart

Data and Graphing Worksheet


Count each farm animal.

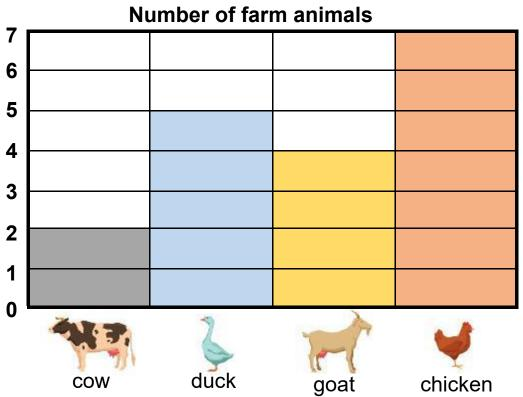
Make a bar graph by coloring one box for each animal.





Answers





- 1. How many ducks are there?
- 2. Which farm animal has the greatest in number?
- 3. Which farm animal has the least in number?

5

chicken

cow